

DEUTZ-FAHR 9340 TTV Agrotron





DESIGNED TO SIMPLIFY YOUR LIFE. ENGINEERED TO MAGNIFY YOUR RESULTS.




By 2050 there will be 9 billion people worldwide, who need food and energy. This represents a huge challenge for agricultural companies as the agricultural land will not grow in size accordingly. And the demand for agricultural production is foreseen to increase two-fold. Conditions require a new generation of machines to be more and more efficient and sustainable throughout all field working operations, from peparing the soil to harvesting.

With the 9 Series DEUTZ-FAHR engineers have developed an ultra-modern, highly intelligent, high-horsepower tractor, which performs and increases the operating efficiency largely thanks to unique operating comfort, automated routine functions and the most innovative technologies - and all this while consuming minimal resources.

9 SERIES TTV AGROTRON	9340
Max. power (HP/kW)	336 / 247

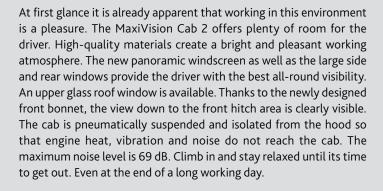
47.000 lumen LED working light, MaxiVision Cab 2 with 12.8" iMonitor 2.0 and the most innovative precision farming equipment, a highly efficient engine delivering 336 HP, continously variable TTV transmission for precise speeds from 0.2 to 60 km/h at reduced engine speed, specially developed axle suspension system with wet disc brakes for maximum safety, 12.000 kg lift capacity at the rear and push-button electrically opening bonnet for the fastest access to all maintenance points, stunning design developed in collaboration with Italdesign Giugiaro. Each individual component of the 9 Series is highly innovative and is among the best in the market.

With the 9 Series, DEUTZ-FAHR offers a perfectly balanced and highly attractive high-horsepower tractor model with which farmers and contractors can achive the best results.



MAXIVISION CAB 2. CLIMB IN AND ENJOY WORKING.







Adjustable partial leather driver's seat with individual suspension comfort options.



Upholstered instructor's seat. Instructor's can also ride comfortably.



Driving lights, work lights and cab light combined in a single control panel.



Pre-select temperature; the automatic controls precisely regulate the air flow.



WORK WITH MORE SPEED, PRECISION AND ABOVE ALL CONCENTRATION.



When it comes to ease of use, the 9 Series is a high-tech tractor. The most important routine functions can be automated. The driver simply preselects the desired basic settings and activates them with a touch of the finger – the rest is left up to the tractor. The driver can concentrate on monitoring the work. The redesigned, illuminated InfoCentre provides the driver with current information about the operational status of the tractor – in both analogue and digital mode.

The vehicle speed (forward and backward), two cruise speeds, Comfortip and linkage are all controlled with the new ergonomically designed joystick on the armrest. The controls for the hydraulic auxiliary valves, engine and transmission control, PTO and the powertrain management are also integrated into the armrest.

All controls are colour-coded and clearly and logically arranged based on operating frequency. The 9 Series is highly intuitive. The driver can work with precise speed – and especially more concentration.



Three hydraulic valves can be controlled via a simple joystick with integrated smart wheel.



The PTO settings and activation are conveniently integrated into the armrest ...



... just like the front and rear linkage adjustment.



The new InfoCentre provides an overview of operating conditions – in both digital and analogue mode.







PRECISION FARMING.
MAXIMISING EFFICIENCY
IS EASY.





The Agrosky receiver. All satellite systems and correction signals can be received by a single device.



The 9 Series is officially ISOBUS-certified and is 'TIM ready'.



Even while driving, the iMonitor 2.0 can be precisely set and operated.

The 9 Series is equipped with modern precision farming systems. Satellite-based work with up to 2 cm accuracy is possible. You can handle all international satellite systems and correction signals with a single receiver – the Agrosky receiver. The automatic control systems are available in different versions.


The 9 Series is officially ISOBUS-certified. It is therefore compatible with the attachments of all leading manufacturers. The fourthgeneration virtual terminal allows for the free assignment of control buttons on the armrest so that attachments can be controlled via ISOBUS.

The 9 Series is also TIM (tractor implement management) ready. With TIM, the tractor receives the control signals from the attached implement. You cannot work with more precision.

Data management from order entry to invoicing can be automated via the standardised ISOXML data format. Leading the way: all DEUTZ-FAHR precision farming systems are shown on a single interface in iMonitor 2.0 and optionally controlled using the touchscreen or the MMI console. Precision farming cannot be any easier than this.







INCREASE POWER
WHILE REDUCING
FUEL CONSUMPTION.







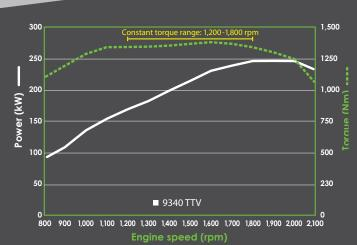
159 gal diesel and 14 gal DEF are sufficient for more than one day of hard work in the field.



DCR technology. 29,000 PSI injection pressure ensures maximum engine efficiency.


When it comes to the power unit for the 9 Series, only the best is good enough. The decisive factor is the highest performance with the lowest fuel consumption. There is no alternative to the Deutz TTCD 7.8 liter 6-cylinder engine (336 HP) with two-stage turbocharger, and intercooling as well as SCR, DPF and DCR technology

The engines react instantly with an injection pressure of 29,000 bar and already provides 90% of torque at 1,000 rpm. The maximum torque remains constant from 1,200–1,600 rpm. The 'Down speed concept' makes this new generation of engines unique. The engines also feature excellent cold-start characteristics – even under extreme conditions. Thanks to the innovative SCR/DPF technology, the Deutz TTCD 7.8 liter engines are compliant with all international laws (US EPA/Tier4final) – with no loss of performance. The overall concept is trimmed for maximum efficiency.









THE TTV TRANSMISSION.
MAXIMUM EFFICIENCY
FROM 0.12–37 MPH.



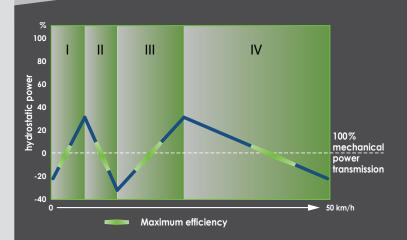


Standard: Hydraulic power shuttle system. The shuttle sensitivity (hard – medium – soft) can be easily adjusted with the thumb.



Three driving or work strategies can be selected. Manual, automatic and PTO. They are displayed in the WorkMonitor.

Efficiency is created through precision. And precision is created through exact operating speed. The electronically controlled, continuously variable TTV transmission provides exactly the right speed for all kinds of work. The TTV transmission combines the efficiency of mechanical components with the intelligence of a hydrostat. It covers a speed range of 0.12–37 mph. Particularly in field work, it is most efficient between 4–9 mph speed. Here 80 % of the mechanical components come into play. During transport, this is 90 % on average. This ensures fast response over the entire speed range, a smooth acceleration under all conditions, high dynamics and economical driving. With a high tractive force, the TTV transmission can handle even the most difficult situations.





COMFORTABLE AND SAFE: AT ANY SPEED AND WITH HEAVY LOADS.



When things become critical, the 9 Series reveals its superiority. The entire chassis has been redeveloped and designed for maximum loading capacity, the toughest applications and maximum manoeuvrability.

The suspended front axle guarantees superior comfort and manoeuvrability. The innovative frame allows the axle to swing freely within a range of \pm 45 mm. This significantly maximises the spring effect. The steering angle is up to 50 degrees.

Superior security. All 9 Series tractors are equipped with the DEUTZ-FAHR Power Brake System – for more stopping power with less pedal pressure. The 37 mph tractors feature large external dry front brakes. 50% of the braking force is on the front axle, and the four-wheel drive activation is automatically enabled for extra braking force.

The EPB (Electric Parking Brake) is also standard. It is automatically disabled when the direction of travel is selected and reactivated shortly after the driver has left the tractor.



Front axel. Maximum spring effect and a steering angle of up to 50 degrees.



EPB. Automatically safe. No matter where you park the 9 Series.



Dry disc brakes on the front axles for extra-safe braking effect (optional).



26,450 LB LIFTING CAPACITY, 55 GPM PUMP CAPACITY AND THREE PTO SPEEDS.





Integrated front linkage with unique short distance to the front axle. Less overhang. Superior tractor balance.



External control of hydraulics and PTO functions from both sides.

The attachment points of the 9 Series are as versatile as the demands and working practices of contractors and farmers worldwide. With 26,450 lb lift capacity at the rear and 11,000 lb at the front, all imaginable combinations of equipment can be used.

With a pump capacity of 55 gpm., the high-performance hydraulics provide a maximum flow rate for up to eight auxiliary valves plus front linkage, six at the rear and two in the front mounting area. Truly one of a kind: all valves are proportionally controllable. Even in the case of complex manoeuvres, the valves can be operated via the joystick or armrest controls. The flow rates (1-100%) and the activation time (1-60 s.) can be easily programmed from the driver's seat. Separately for each controller.

The load sensing system is equipped as standard. A separate pump supplies the steering so that the working hydraulic system is not compromised.

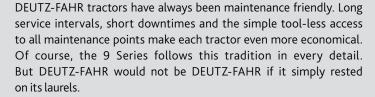
With three PTO speeds (540E/1000/1000E) at the rear and 1000 in the front, all work can be done very efficiently. Thanks to the 'down speed' engine characteristics, the application of the eco PTO can be extended, thereby significantly reducing fuel consumption.

All hydraulic and PTO functions can be easily set and controlled from the armrest in the cab.



ABSOLUTELY UNIQUE. THE POWER ASSISTED BONNET.





With the 9 Series, the tractor specialists present the electrically powered engine bonnet. The bonnet is easily opened and closed via a button from the cab steps. A unique and innovative idea – maintenance time is substantially reduced. There is no other tractor that is ready for work as quickly as the 9 Series.



The cab air filter in the cab post can be easily accessed without tools.



The radiator can be quickly unfolded and cleaned.



No tools are required for replacing the engine air filter.



Checking the oil level and topping it up is also incredibly simple.





Tookning! data		9 SERIES TTV Agrotron 9340	
Technical data			
Description	Item		
ENGINE			
Manufacturer		Deutz	
Model		TTCD 7.8 L06	
Emissions		Tier4 final	
Cylinders/Capacity	No./liters	6 / 7.775	
Double-Turbo		•	
Electronic-viscostatic fan		•	
Deutz Common Rail (DCR)	PSI/bar	29,000 / 2000	
Max. power (ECE R120)	hp/kW	336/247	
Power at rated engine speed (ECE R 120)	hp/kW	316/232	
Engine speed at maximum power	rpm	1900	
Rated engine speed	rpm	2100	
Max. torque	lb-ft/Nm	1,011/1372	
Engine speed at maximum torque	rpm	1500	
Electronic engine governor		•	
Air filter with dust ejector	gal/litare	150/500	
Fuel tank capacity	gal/liters	158/600	
DEF (AdBlue®) tank capacity TTV TRANSMISSION	gal/liters	14.555	
Model		7F Township TMT 22	
	mph/kph	ZF Terramatic TMT 32 25-31-37/40-50-60	
Max. speed Overspeed (60 kpk\h Eco)	тірп/крп		
Overspeed (50 kph Eco)		• (1780 rpm)	
Overspeed (40 kph SuperEco)		● (1480 rpm) ● (1300 rpm)	
PowerZero		(1300 rpm)	
CruiseSpeed	No.	2 forward +2 reverse	
Driving Strategies (Auto/Manual/PTO)	140.	2 Ioiwaid + 2 icveise	
Eco/Power control		•	
Reverse power shuttle		•	
SenseClutch		•	
PTO			
PTO 540E/1000/1000E		•	
Front PTO 1000		0	
Front PTO 1000E		0	
AXLES AND BRAKES			
Suspended front axle		•	
Suspended front axle Electronically engaged 4-wheel drive		•	
•		•	
Electronically engaged 4-wheel drive		•	
Electronically engaged 4-wheel drive 100 % front/rear differential lock ASM system Braking system with automatic 4-wheel drive		•	
Electronically engaged 4-wheel drive 100 % front/rear differential lock ASM system Braking system with automatic 4-wheel drive engagement		• • •	
Electronically engaged 4-wheel drive 100 % front/rear differential lock ASM system Braking system with automatic 4-wheel drive engagement External disc brakes		• • • •	
Electronically engaged 4-wheel drive 100 % front/rear differential lock ASM system Braking system with automatic 4-wheel drive engagement External disc brakes Powerbrake		• • • • •	
Electronically engaged 4-wheel drive 100 % front/rear differential lock ASM system Braking system with automatic 4-wheel drive engagement External disc brakes Powerbrake Electric Parking Brake (EPB)		• • • •	
Electronically engaged 4-wheel drive 100 % front/rear differential lock ASM system Braking system with automatic 4-wheel drive engagement External disc brakes Powerbrake Electric Parking Brake (EPB) HYDRAULIC SYSTEM AND HITCH	gowll-s-	• • • • • • • • • • • • • • •	
Electronically engaged 4-wheel drive 100 % front/rear differential lock ASM system Braking system with automatic 4-wheel drive engagement External disc brakes Powerbrake Electric Parking Brake (EPB) HYDRAULIC SYSTEM AND HITCH Pump output (std)	gpm/lpm	• • • • • • • • • • • • • • • • • • •	
Electronically engaged 4-wheel drive 100 % front/rear differential lock ASM system Braking system with automatic 4-wheel drive engagement External disc brakes Powerbrake Electric Parking Brake (EPB) HYDRAULIC SYSTEM AND HITCH Pump output (std) Pump output (opt)	gpm/lpm gpm/lpm	• • • • • • • • • • • • • • • • • • •	
Electronically engaged 4-wheel drive 100 % front/rear differential lock ASM system Braking system with automatic 4-wheel drive engagement External disc brakes Powerbrake Electric Parking Brake (EPB) HYDRAULIC SYSTEM AND HITCH Pump output (std) Pump output (opt) Closed centre hydraulic system (Load Sensing)	gpm/lpm	• • • • • • • • • • • • • • • • • • •	
Electronically engaged 4-wheel drive 100 % front/rear differential lock ASM system Braking system with automatic 4-wheel drive engagement External disc brakes Powerbrake Electric Parking Brake (EPB) HYDRAULIC SYSTEM AND HITCH Pump output (std) Pump output (opt) Closed centre hydraulic system (Load Sensing) Max. usable oil volume		• • • • • • • • • • • • • • • • • • •	
Electronically engaged 4-wheel drive 100 % front/rear differential lock ASM system Braking system with automatic 4-wheel drive engagement External disc brakes Powerbrake Electric Parking Brake (EPB) HYDRAULIC SYSTEM AND HITCH Pump output (std) Pump output (opt) Closed centre hydraulic system (Load Sensing) Max. usable oil volume Separate additional oil tank	gpm/lpm gal/liters	42/160 55/210 • 26/100	
Electronically engaged 4-wheel drive 100 % front/rear differential lock ASM system Braking system with automatic 4-wheel drive engagement External disc brakes Powerbrake Electric Parking Brake (EPB) HYDRAULIC SYSTEM AND HITCH Pump output (std) Pump output (opt) Closed centre hydraulic system (Load Sensing) Max. usable oil volume Separate additional oil tank Auxiliary hydraulic distributors (std)	gpm/lpm gal/liters No. of valves	• • • • • • • • • • • • • • • • • • •	
Electronically engaged 4-wheel drive 100 % front/rear differential lock ASM system Braking system with automatic 4-wheel drive engagement External disc brakes Powerbrake Electric Parking Brake (EPB) HYDRAULIC SYSTEM AND HITCH Pump output (std) Pump output (std) Pump output (opt) Closed centre hydraulic system (Load Sensing) Max. usable oil volume Separate additional oil tank Auxiliary hydraulic distributors (std) Auxiliary hydraulic distributors (opt)	gpm/lpm gal/liters	• • • • • • • • • • • • • • • • • • •	
Electronically engaged 4-wheel drive 100 % front/rear differential lock ASM system Braking system with automatic 4-wheel drive engagement External disc brakes Powerbrake Electric Parking Brake (EPB) HYDRAULIC SYSTEM AND HITCH Pump output (std) Pump output (std) Pump output (opt) Closed centre hydraulic system (Load Sensing) Max. usable oil volume Separate additional oil tank Auxiliary hydraulic distributors (std) Auxiliary hydraulic distributors (opt) Rear hitch electronic	gpm/lpm gal/liters No. of valves No. of valves	42/160 55/210 26/100 4 5/6/7/8	
Electronically engaged 4-wheel drive 100 % front/rear differential lock ASM system Braking system with automatic 4-wheel drive engagement External disc brakes Powerbrake Electric Parking Brake (EPB) HYDRAULIC SYSTEM AND HITCH Pump output (std) Pump output (opt) Closed centre hydraulic system (Load Sensing) Max. usable oil volume Separate additional oil tank Auxiliary hydraulic distributors (std) Auxiliary hydraulic distributors (opt) Rear hitch electronic Rear lift capacity	gpm/lpm gal/liters No. of valves	• • • • • • • • • • • • • • • • • • •	
Electronically engaged 4-wheel drive 100 % front/rear differential lock ASM system Braking system with automatic 4-wheel drive engagement External disc brakes Powerbrake Electric Parking Brake (EPB) HYDRAULIC SYSTEM AND HITCH Pump output (std) Pump output (opt) Closed centre hydraulic system (Load Sensing) Max. usable oil volume Separate additional oil tank Auxiliary hydraulic distributors (std) Auxiliary hydraulic distributors (opt) Rear hitch electronic Rear lift capacity Front hitch	gpm/lpm gal/liters No. of valves No. of valves	• • • • • • • • • • • • • • • • • • •	
Electronically engaged 4-wheel drive 100 % front/rear differential lock ASM system Braking system with automatic 4-wheel drive engagement External disc brakes Powerbrake Electric Parking Brake (EPB) HYDRAULIC SYSTEM AND HITCH Pump output (std) Pump output (opt) Closed centre hydraulic system (Load Sensing) Max. usable oil volume Separate additional oil tank Auxiliary hydraulic distributors (std) Auxiliary hydraulic distributors (opt) Rear hitch electronic Rear lift capacity Front hitch Front lifting capacity	gpm/lpm gal/liters No. of valves No. of valves	• • • • • • • • • • • • • • • • • • •	
Electronically engaged 4-wheel drive 100 % front/rear differential lock ASM system Braking system with automatic 4-wheel drive engagement External disc brakes Powerbrake Electric Parking Brake (EPB) HYDRAULIC SYSTEM AND HITCH Pump output (std) Pump output (opt) Closed centre hydraulic system (Load Sensing) Max. usable oil volume Separate additional oil tank Auxiliary hydraulic distributors (std) Auxiliary hydraulic distributors (opt) Rear hitch electronic Rear lift capacity Front hitch Front lifting capacity ELECTRICAL SYSTEM	gpm/lpm gal/liters No. of valves No. of valves lb/kg	• • • • • • • • • • • • • • • • • • •	
Electronically engaged 4-wheel drive 100 % front/rear differential lock ASM system Braking system with automatic 4-wheel drive engagement External disc brakes Powerbrake Electric Parking Brake (EPB) HYDRAULIC SYSTEM AND HITCH Pump output (std) Pump output (opt) Closed centre hydraulic system (Load Sensing) Max. usable oil volume Separate additional oil tank Auxiliary hydraulic distributors (std) Auxiliary hydraulic distributors (opt) Rear hitch electronic Rear lift capacity Front hitch Front lifting capacity	gpm/lpm gal/liters No. of valves No. of valves	• • • • • • • • • • • • • • • • • • •	

		9 SERIES TTV Agrotron	
Technical data		9340	
Starter motor	V/kW	12/4.0	
External power socket		•	
CAB			
MaxiVision Cab 2			
Pneumatic suspension		•	
Adjustable rear view mirrors		•	
Heated adjustable rear view mirrors		0	
Air conditioning		•	
Automatic A/C system		0	
High visibility roof		•	
MaxCom multifunction armrest		•	
Multifunction joystick		•	
WorkMonitor		•	
Light control panel		•	
iMonitor 2.0		0	
Agrosky ready		0	
ISOBUS compatibility		0	
Comfortip Professional		0	
Max Comfort Dynamic Seat XL ++		•	
(dynamic low frequency suspension) Max Comfort Dynamic Seat XXL ++ (dynamic		0	
suspension, low frequency horizontal suspension)			
Upholstered instructor's seat		•	
Wiring for audio system with speakers		•	
Halogen work lights		•	
Full-LED work lights		0	
Xenon work lights		0	
HITCHES			
Automatic towing hitch		•	
Height adjustable ball hitch		0	
Fixed ball automatic hitch		0	
Upper link		0	
Hydraulic upper link		0	
Pickup hitch		0	
Piton Fix		0	
DIMENSIONS AND WEIGHTS			
With front tires		650/65R34	
With rear tires	.,	710/75R42	
Wheelbase	in/mm	123/3135	
Length	in/mm	207/5268	
Height	in/mm	138/3500	
Width	in/mm	100-108/2550 - 2750	
Ground clearance	in/mm	16-17/410 - 440	
Front unladen weight	lb/kg	10,675/4850	
Rear unladen weight	lb/kg	15,750/7150	
Total unladen weight	lb/kg	26,450/12000	
Max. permissible front weight	lb/kg	16,525/7500	
Max. permissible rear weight	lb/kg	26,450/12000	
Max. permissible total weight	lb/kg	39,675/18000	

Technical data and pictures are manufacturer's estimates. DEUTZ-FAHR reserves the right to update the specifications of its machines at any time without notice.









Deutz-Fahr and its logos are trademarks of Same Deutz-Fahr Italia S.P.A. in the U.S. and other countries used under license by PFG America, LLC. PFG America and logo are trademarks licensed to PFG America, LLC, which is the exclusive distributor of the Deutz-Fahr brand in the USA. Other logos are the trademarks of their respective owners. The standard and optional equipment and the availability of individual models might vary from one country to the next. PFG America reserves the right to undertake modifications without prior notice to the design and technical equipment at all times without any obligation whatsoever to make such modifications to units already sold. This brochure is for descriptive purposes only and while reasonable efforts were made to ensure that the specifications, descriptions, and illustrations in this brochure are correct at the time of printing, these are also subject to change without prior notice. Illustrations might show optional equipment, and might not show all standard equipment. PFG America disclaims all representations and warranties, express or implied, or any liability from the use or reliance upon this brochure. Power and other specifications are based on various standards or recommended practices not addressed herein. ©2018 PFG America, LLC. All Rights Reserved.